
CLASSIC BRASS

JAMESTOWN, NEW YORK

INTERIOR LEVER SETS

SHORE COLLECTION



INTERIOR LEVER SETS

2" ROSE SETS

17712 Oval Lever Set - PASSAGE

17713 Oval Lever Set - PRIVACY

17714 Oval Lever Set - SECTIONAL PRIVACY

17715 Oval Lever Set - FULL DUMMY

17716 Oval Lever Set - HALF DUMMY

17717 Oval Lever Mortise Set - PASSAGE

17718 Oval Lever Mortise Set - PRIVACY

2-1/2" ROSE SETS

17722 Oval Lever Set - PASSAGE

17723 Oval Lever Set - PRIVACY

17724 Oval Lever Set - SECTIONAL PRIVACY

17725 Oval Lever Set - FULL DUMMY

17726 Oval Lever Set - HALF DUMMY

17710 Oval Lever Only 4-9/16"

17678 Rose Only 2"

17679 Rose Only 2-1/2"

MATERIALS

Solid Brass

SPINDLES

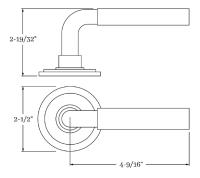
8mm SQ (standard)


HOW TO ORDER

- 1. Specify application.
- 2. Specify if pre-drilled adapters are required (part #9749).
- 3. Specify finish. If split finish is required, please indicate exterior/interior.
- 4. Specify door thickness. Standard thickness is 1-3/8".
- 5. Specify backset.
 - standard is 2-3/8" for tubular.
 - standard is 2-1/2" for mortise.
- 6. Specify hand of door RH/LH for mortise applications.

REMEMBER

- 1. Specify pre-drilled adapter (#9749) for 2-1/8" pre-drilled doors, which requires the large rose.
- 2. Specify interior mortise lock for quality installations.
- 3. All knobs and levers are interchangeable.
- 4. FULL LIP strikes are standard. Specify SUB "T" strike, if required.
- 5. A door thickness greater than 1-3/4" will require a #9900 thick door kit for mortise application.
- 6. Combination strike and faceplate available for sectional tubular privacy function.





SET COMPONENTS

Lever Set - PASSAGE includes two rosettes (passage), two levers, passage latch L x L (2-3/8" backset), full lip strike, latch faceplate, 4" straight spindle (8mm), two rosette mount plates, two rosette mount plate hubs, dust box and mounting hardware. NOTE: if required, order pre-drilled adapter (part #9749) separately.

Lever Set - **PRIVACY** includes two rosettes (privacy), two levers, privacy latch $L \times L$ (2-3/8" backset), full lip strike, latch faceplate, 4" swivel spindle (8mm), two rosette mount plates, two rosette mount plate hubs, privacy pin, dust box and mounting hardware. NOTE: if required, order pre-drilled adapter (part #9749) separately.

Lever Set - **FULL DUMMY** includes two rosettes, two levers, **4**" straight spindle (8mm), two dummy rosette mount plates, two rosette mount plate hubs and mounting hardware.

 $\label{lever Set-HALF DUMMY} Includes rosette, lever, dummy mount spindle, rosette mount plate hub and mounting hardware.$

Lever Mortise Set - **PASSAGE** includes two rosettes, two levers, 4" straight spindle (8mm), Accurate 9825 Lx L interior mortise lock (2-1/2)" backset), strike, faceplate, dust box and mounting hardware.

Lever Mortise Set - PRIVACY includes two rosettes, two levers, turnpiece and backplate, emergency egress trim, 4" straight spindle (8mm), Accurate 9839 Lx L interior mortise lock (2-1/2" backset), strike, faceplate, dust box and mounting hardware.

CLASSIC BRASS

JAMESTOWN, NEW YORK

SIGNATURE FINISHES

SOLID BRASS FINISHES

















POLISHED ANTIQUE NO LACQUER (PANL)

Polished Brass (PB) Polished Brass — No Lacquer (PBNL)

Polished Antique — No Lacquer (PANL)

Antique Burnished Brass (ABB) Antique Revere Brass (ARB) Burnished Brass (BB) Oil Rubbed Bronze (BZ)

Revere Brass (RB)

Kensington (KN) Polished Antique (PA)

Revere Tarnished (RT) Satin Brass (SB)

Satin Brass — No Lacquer (SBNL)

Tarnished (TN) Weathered Brass (WB)

Weathered Bronze (WZ)





OIL RUBBED BRONZE (BZ)





KENSINGTON



MATTE BLACK



POLISHED ANTIQUE





POLISHED SILVER

















LEVEL 2

LEVEL 1 Antique Brass (AB)

Antique Burnished Nickel (ABN) Antique Revere Nickel (ARN) Antique Nickel (AN) Burnished Nickel (BN) Matte Black (MB) Polished Chrome (PC) Polished Nickel (PN) Revere Nickel (RN) Satin Nickel (SN) Weathered Antique Nickel (WA) Weathered Copper (WC) Weathered Nickel (WN)



Antique Polished Silver (APS) Antique Revere Silver (ARS) Polished Silver (PS) Revere Silver (RS) Satin Silver (SS)

PRICE ON REQUEST

Polished Gold (PG) Satin Gold (SG)

Custom finishes available on request.

SATIN NICKEL (SN)





SATIN SILVER



