
# CLASSIC BRASS

JAMESTOWN, NEW YORK

# **INTERIOR LEVER SETS**

APRÈS COLLECTION



# INTERIOR LEVER SETS

## 2" ROSE SETS

17242 Lever Set - PASSAGE

17243 Lever Set - PRIVACY

17244 Lever Set - SECTIONAL PRIVACY

17245 Lever Set - FULL DUMMY

17246 Lever Set - HALF DUMMY

17247 Lever Mortise Set - PASSAGE

17248 Lever Mortise Set - PRIVACY

#### 2-1/2" ROSE SETS

17252 Lever Set - PASSAGE

17253 Lever Set - PRIVACY

17254 Lever Set - SECTIONAL PRIVACY

17255 Lever Set - FULL DUMMY

17256 Lever Set - HALF DUMMY

17240 Lever Only 4-1/2"

17176 Square Rose Only 2"

17177 Square Rose Only 2-1/2"

### MATERIALS

Solid Brass

#### **SPINDLES**

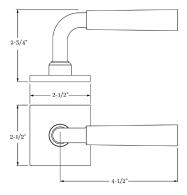
8mm SQ (standard)


## **HOW TO ORDER**

- 1. Specify application.
- 2. Specify if pre-drilled adapters are required (part #9749).
- 3. Specify finish. If split finish is required, please indicate exterior/interior.
- 4. Specify door thickness. Standard thickness is 1-3/8".
- 5. Specify backset.
  - standard is 2-3/8" for tubular.
  - standard is 2-1/2" for mortise.
- 6. Specify hand of door RH/LH for mortise applications.

#### REMEMBER

- 1. Specify pre-drilled adapter (#9749) for 2-1/8" pre-drilled doors, which requires the large rose.
- 2. Specify interior mortise lock for quality installations.
- 3. All knobs and levers are interchangeable.
- 4. FULL LIP strikes are standard. Specify SUB "T" strike, if required.
- 5. A door thickness greater than 1-3/4" will require a #9900 thick door kit for mortise application.
- $6.\,$  SLAB edge is standard. Specify COIN or CROSS HATCH edge detail if required.
- 7. Combination strike and faceplate available for sectional tubular privacy function.





#### **SET COMPONENTS**

Lever Set - PASSAGE includes two rosettes (passage), two levers, passage latch L x L (2-3/8" backset), full lip strike, latch faceplate, 4" straight spindle (8mm), two rosette mount plates, two rosette mount plate hubs, dust box and mounting hardware. NOTE: if required, order pre-drilled adapter (part #9749) separately.

**Lever Set** - **PRIVACY** includes two rosettes (privacy), two levers, privacy latch  $L \times L$  (2-3/8" backset), full lip strike, latch faceplate, 4" swivel spindle (8mm), two rosette mount plates, two rosette mount plate hubs, privacy pin, dust box and mounting hardware. NOTE: if required, order pre-drilled adapter (part #9749) separately.

 $\label{lever Set-HALF DUMMY} Includes rosette, lever, dummy mount spindle, rosette mount plate hub and mounting hardware.$ 

**Lever Mortise Set** - **PASSAGE** includes two rosettes, two levers, 4" straight spindle (8mm), Accurate 9825 L x L interior mortise lock (2-1/2" backset), strike, faceplate, dust box and mounting hardware.

Lever Mortise Set - PRIVACY includes two rosettes, two levers, turnpiece and backplate, emergency egress trim, 4" straight spindle (8mm), Accurate 9839 Lx L interior mortise lock (2-1/2" backset), strike, faceplate, dust box and mounting hardware.

# CLASSIC BRASS

JAMESTOWN, NEW YORK

# SIGNATURE FINISHES

## **SOLID BRASS FINISHES**









ANTIQUE BURNISHED NICKEL (ABN)









**BURNISHED BRASS** 







SATIN NICKEL (SN)

WEATHERED BRONZE



SATIN SILVER

WEATHERED COPPER



WEATHERED NICKEL

POLISHED CHROME



POLISHED GOLD













# LEVEL 1

Antique Brass (AB) Antique Burnished Brass (ABB) Antique Revere Brass (ARB) Burnished Brass (BB) Oil Rubbed Bronze (BZ) Kensington (KN) Polished Antique (PA) Polished Antique — No Lacquer (PANL) Polished Brass (PB) Polished Brass — No Lacquer (PBNL) Revere Brass (RB) Revere Tarnished (RT) Satin Brass (SB) Satin Brass — No Lacquer (SBNL) Tarnished (TN) Weathered Brass (WB) Weathered Bronze (WZ)

## LEVEL 2

Antique Burnished Nickel (ABN) Antique Revere Nickel (ARN) Antique Nickel (AN) Burnished Nickel (BN) Matte Black (MB) Polished Chrome (PC) Polished Nickel (PN) Revere Nickel (RN) Satin Nickel (SN) Weathered Antique Nickel (WA) Weathered Copper (WC) Weathered Nickel (WN)

## LEVEL 3

Antique Polished Silver (APS) Antique Revere Silver (ARS) Polished Silver (PS) Revere Silver (RS) Satin Silver (SS)

# **PRICE ON REQUEST**

Polished Gold (PG) Satin Gold (SG)

Custom finishes available on request.