
CLASSIC BRASS

JAMESTOWN, NEW YORK

INTERIOR LEVER SET APRÈS



INTERIOR LEVER SET

APPLICATIONS

2-1/2" ROSE SETS

17232 Lever Set - PASSAGE

17233 Lever Set - PRIVACY

17234 Lever Set - SECTIONAL PRIVACY

17235 Lever Set – FULL DUMMY

17236 Lever Set - HALF DUMMY

DIMENSIONS

17175 Lever Only – 4-1/4" **17177** Round Rose – 2-1/2"

MATERIALS

Solid Brass

SPINDLES

8mm SQ (Standard)

LOCKS/LATCHES

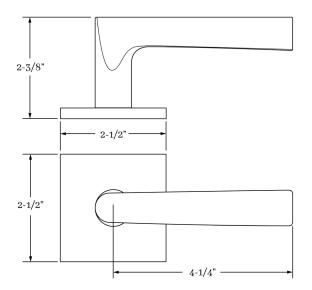
Tubular Latch - LxL 2-3/8" b.s. Mortise Bolt - 2-3/8" b.s.

ORDER INSTRUCTIONS

- 1 Specify application.
- $\,2\,$ Specify finish. If split finish, indicate exterior/interior.
- 3 Specify door thickness. Standard thickness is 1-3/8".
- 4 Specify backset required. Standard is 2-3/8" for tubular.
- 5 Specify if pre-drilled adapter are required. (part #9749)
- 6 Specify hand of lever for all half dummy and split finish applications.

REMEMBER

- 1 FULL LIP strikes are standard. Specify SUB 'T' strike, if required.
- 2 Consider utilizing an interior mortise lock for quality installations.
- 3 All knobs, levers and roses are interchangeable.
- 4 Standard b.s. is 2-3/8" for tubular. If required specify 2-3/4".
- 5 Undermount is standard. Surface mount oval slot head screws available.





SET COMPONENTS

LEVER AND ROSETTE – **PRIVACY SET** includes two rosettes (privacy), two levers, privacy latch (2-3/8" backset), full lip strike, latch faceplate, 4" swivel spindle (8mm), two rosette mount plates, two rosette mount plate hubs, privacy pin, dust box and mounting hardware. NOTE: if required, order predrilled adapter (part #9749) separately.

LEVER AND ROSETTE – SECTIONAL PRIVACY SET includes two rosettes (passage), two levers, passage latch LxL (2-3/8" b.s.), full lip strike, latch faceplate, turnpiece and plate, emergency egress trim, mortise bolt (2-3/8" b.s.), mortise bolt faceplate, mortise bolt strike, dustbox, 4" straight spindle (8mm), two rosette mount plates, two rosette mount plate hubs, dust box and mounting hardware.

 $\begin{tabular}{ll} LEVER\ AND\ ROSETTE-FULL\ DUMMY\ includes\ rosette,\ two\ levers,\ 4"\\ straight\ spindle\ (8mm),\ two\ dummy\ rosette\ mount\ plates,\ two\ rosette\ mount\ plates,\ two\ rosette\ mount\ plate\ hubs,\ and\ mounting\ hardware. \end{tabular}$

LEVER AND ROSETTE – HALF DUMMY includes two rosettes, lever, dummy mount spindle, rosette mount plate hub and mounting hardware.

CLASSIC BRASS

JAMESTOWN, NEW YORK


SIGNATURE FINISHES

SOLID BRASS FINISHES





OIL RUBBED BRONZE (BZ)





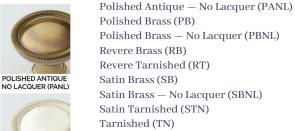












LEVEL 1 Antique Brass (AB)

Antique Burnished Brass (ABB)

Burnished Brass (BB) Oil Rubbed Bronze (BZ) Kensington (KN)

Polished Antique (PA)

Weathered Brass (WB) Weathered Bronze (WZ)

Antique Burnished Nickel (ABN)







KENSINGTON (KN)











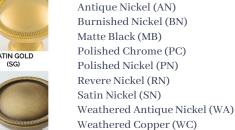












LEVEL 2

















LEVEL 3 Antique Polished Silver (APS) Polished Silver (PS) Satin Silver (SS)

Weathered Nickel (WN)

PRICE ON REQUEST

Polished Gold (PG) Satin Gold (SG)

CUSTOM FINISHES AVAILABLE UPON REQUEST.