CLASSIC BRASS

JAMESTOWN, NEW YORK

INTERIOR LEVER SETS

APRÈS COLLECTION



INTERIOR LEVER SETS

2" ROSE SETS

17132 Lever Set - PASSAGE

17133 Lever Set - PRIVACY

17134 Lever Set - SECTIONAL PRIVACY

17135 Lever Set - FULL DUMMY

17136 Lever Set - HALF DUMMY

17137 Lever Mortise Set - PASSAGE

17138 Lever Mortise Set - PRIVACY

2-1/2" ROSE SETS

17142 Lever Set - PASSAGE

17143 Lever Set - PRIVACY

17144 Lever Set - SECTIONAL PRIVACY

17145 Lever Set - FULL DUMMY

17146 Lever Set - HALF DUMMY

17173 Lever Only 4-1/2"

17176 Square Rose Only 2"

17177 Square Rose Only 2-1/2"

MATERIALS

Solid Brass

SPINDLES

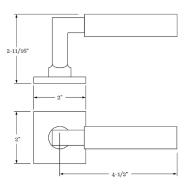
8mm SQ (standard)


HOW TO ORDER

- 1. Specify application.
- 2. Specify if pre-drilled adapters are required (part #9749).
- 3. Specify finish. If split finish is required, please indicate exterior/interior.
- 4. Specify door thickness. Standard thickness is 1-3/8".
- 5. Specify backset.
 - standard is 2-3/8" for tubular.
 - standard is 2-1/2" for mortise.
- 6. Specify hand of door RH/LH for mortise applications.

REMEMBER

- 1. Specify pre-drilled adapter (#9749) for 2-1/8" pre-drilled doors, which requires the large rose.
- 2. Specify interior mortise lock for quality installations.
- 3. All knobs and levers are interchangeable.
- 4. FULL LIP strikes are standard. Specify SUB "T" strike, if required.
- 5. A door thickness greater than 1-3/4" will require a #9900 thick door kit for mortise application.
- $6.\,$ SLAB edge is standard. Specify COIN or CROSS HATCH edge detail if required.
- 7. Combination strike and faceplate available for sectional tubular privacy function.





SET COMPONENTS

Lever Set - PASSAGE includes two rosettes (passage), two levers, passage latch $L \times L$ (2-3/8" backset), full lip strike, latch faceplate, 4" straight spindle (8mm), two rosette mount plates, two rosette mount plate hubs, dust box and mounting hardware. NOTE: if required, order pre-drilled adapter (part #9749) separately.

Lever Set - **PRIVACY** includes two rosettes (privacy), two levers, privacy latch L x L (2-3/8" backset), full lip strike, latch faceplate, 4" swivel spindle (8mm), two rosette mount plates, two rosette mount plate hubs, privacy pin, dust box and mounting hardware. NOTE: if required, order pre-drilled adapter (part #9749) separately.

 $\label{lever Set-HALF DUMMY} Includes rosette, lever, dummy mount spindle, rosette mount plate hub and mounting hardware.$

Lever Mortise Set - **PASSAGE** includes two rosettes, two levers, 4" straight spindle (8mm), Accurate $9825 \, L \, x \, L$ interior mortise lock (2-1/2)" backset), strike, faceplate, dust box and mounting hardware.

Lever Mortise Set - PRIVACY includes two rosettes, two levers, turnpiece and backplate, emergency egress trim, 4" straight spindle (8mm), Accurate 9839 Lx L interior mortise lock (2-1/2" backset), strike, faceplate, dust box and mounting hardware.

SQUARE ESCUTCHEON

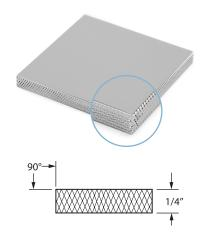
EDGE OPTIONS

SLAB EDGE Standard

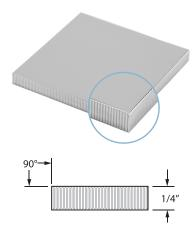
SLAB CROSS HATCH EDGE







SLAB COIN EDGE



HOW TO ORDER

- * Specify EDGE DETAIL SLAB edge option is standard. If alternate EDGE DETAIL is required make sure to specify as SUB (example SUB COIN).
- If necessary, calculate the appropriate upcharge **per lineal inch** for COIN or CROSS HATCH (see retail price list).

REMEMBER

- Custom escutcheon sizes are available.
- Standard escutcheon thickness is 1/4"— alternate thickness available upon request.
- Contact us to discuss custom edge details or profiles.



CLASSIC BRASS

JAMESTOWN, NEW YORK

SIGNATURE FINISHES

SOLID BRASS FINISHES





OIL RUBBED BRONZE (BZ)

POLISHED BRASS NO LACQUER (PBNL)



KENSINGTON



MATTE BLACK (MB)



POLISHED ANTIQUE







POLISHED ANTIQUE NO LACQUER (PANL)

Polished Brass (PB) Polished Brass — No Lacquer (PBNL) Revere Brass (RB)

Polished Antique — No Lacquer (PANL)

Antique Burnished Brass (ABB)

Revere Tarnished (RT) Satin Brass (SB)

Burnished Brass (BB) Oil Rubbed Bronze (BZ) Kensington (KN)

Polished Antique (PA)

Satin Brass — No Lacquer (SBNL) Tarnished (TN)

Antique Burnished Nickel (ABN)

Weathered Brass (WB)

Antique Nickel (AN) Burnished Nickel (BN) Matte Black (MB)

Polished Chrome (PC) Polished Nickel (PN) Revere Nickel (RN) Satin Nickel (SN)

Weathered Bronze (WZ) POLISHED SILVER

LEVEL 2

LEVEL 1 Antique Brass (AB)



REVERE BRASS







POLISHED GOLD



POLISHED NICKEL (PN)







SATIN NICKEL (SN)









WEATHERED BRASS

Weathered Nickel (WN) LEVEL 3

Antique Polished Silver (APS) Polished Silver (PS) Satin Silver (SS)

Weathered Antique Nickel (WA) Weathered Copper (WC)

PRICE ON REQUEST

Polished Gold (PG) Satin Gold (SG)

Custom finishes available on request.



