
CLASSIC BRASS

JAMESTOWN, NEW YORK

INTERIOR LEVER SETS

CHAUTAUQUA COLLECTION



INTERIOR LEVER SETS

2" ROSE SETS

16061 Inset Coin Lever Set - PASSAGE
16062 Inset Coin Lever Set - PRIVACY
16063 Inset Coin Lever Set - SECTIONAL PRIVACY
16064 Inset Coin Lever Set - FULL DUMMY
16065 Inset Coin Lever Set - HALF DUMMY

16068 Inset Coin Lever Mortise Set - PASSAGE16069 Inset Coin Lever Mortise Set - PRIVACY

2-9/16" ROSE SETS

16071 Inset Coin Lever Set - PASSAGE
16072 Inset Coin Lever Set - PRIVACY
16073 Inset Coin Lever Set - SECTIONAL PRIVACY
16074 Inset Coin Lever Set - FULL DUMMY
16075 Inset Coin Lever Set - HALF DUMMY

16060 Inset Coin Lever Only 4-1/4"14082 Coin Rose Only 2"14092 Coin Rose Only 2-9/16"

MATERIALS

Solid Brass

SPINDLES

8mm SQ (standard)

HOW TO ORDER

1. Specify application.

Specify if pre-drilled adapters are required (part #9749).
 Specify finish. If split finish is required, please indicate exterior/interior.

- Specify door thickness. Standard thickness is 1-3/8".
 Specify backset.
 - standard is 2-3/8" for tubular.
 - standard is 2-1/2" for mortise.
- 6. Specify hand of door RH/LH for mortise applications.

REMEMBER

1. Specify pre-drilled adapter (#9749) for 2-1/8" pre-drilled doors, which requires the large rose.

2. Specify interior mortise lock for quality installations.

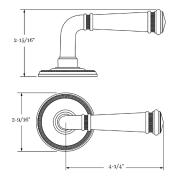
3. All knobs and levers are interchangeable.


4. FULL LIP strikes are standard. Specify SUB "T" strike, if required.

5. Standard backset is 2-3/8" for tubular. If required, specify 2-3/4". Standard backset is 2-1/2" for mortise. If required, specify 2-3/4".

6. A door thickness greater than 1-3/4" will require a #9900 thick door kit for mortise application.

7. Combination strike and faceplate available for sectional tubular privacy function.





SET COMPONENTS

Lever Set - PASSAGE includes two rosettes (passage), two levers, passage latch L x L (2-3/8" backset), full lip strike, latch faceplate, 4" straight spindle (8mm), two rosette mount plates, two rosette mount plate hubs, dust box and mounting hardware. NOTE: if required, order pre-drilled adapter (part #9749) separately.

Lever Set - PRIVACY includes two rosettes (privacy), two levers, privacy latch L x L (2-3/8" backset), full lip strike, latch faceplate, 4" swivel spindle (8mm), two rosette mount plates, two rosette mount plate hubs, privacy pin, dust box and mounting hardware. NOTE: if required, order pre-drilled adapter (part #9749) separately.

Lever Set - FULL DUMMY includes two rosettes, two levers, 4" straight spindle (8mm), two dummy rosette mount plates, two rosette mount plate hubs and mounting hardware.

Lever Set - HALF DUMMY includes rosette, lever, dummy mount spindle, rosette mount plate hub and mounting hardware.

Lever Mortise Set - PASSAGE includes two rosettes, two levers, 4" straight spindle (8mm), Accurate 9825 L x L interior mortise lock (2-1/2" backset), strike, faceplate, dust box and mounting hardware.

Lever Mortise Set - PRIVACY includes two rosettes, two levers, turnpiece and backplate, emergency egress trim, 4" straight spindle (8mm), Accurate 9839 L x L interior mortise lock (2-1/2" backset), strike, faceplate, dust box and mounting hardware.

CLASSIC BRASS

CLASSIC BRASS

JAMESTOWN, NEW YORK

SIGNATURE FINISHES

SOLID BRASS FINISHES





BURNISHED NICKEL





OIL RUBBED BRONZE (BZ)

(RN)

SATIN SILVER

POLISHED BRASS POLISHED BRASS NO LACQUER (PBNL) (PR)



REVERE BRASS (RB)



SATIN NICKEL (SN)



WEATHERED BRONZE (WZ)

WEATHERED COPPER (WC)

(PC) REVERE NICKEL REVERE TARNISHED (RT)

SATIN TARNISHED (STN)

ANTIQUE BURNISHED NICKEL (ABN)

(KN)

POLISHED CHROME

SATIN BRASS



TARNISHED (TN)

(SB)



WEATHERED ANTIQUE NICKEL (WA)

SATIN BRASS NO LACQUER (SBNL)





WEATHERED BRASS (WB)

LEVEL 1

Antique Brass (AB) Antique Burnished Brass (ABB) Burnished Brass (BB) Oil Rubbed Bronze (BZ) Kensington (KN) Polished Antique (PA) Polished Antique – No Lacquer (PANL) Polished Brass (PB) Polished Brass - No Lacquer (PBNL) Revere Brass (RB) Revere Tarnished (RT) Satin Brass (SB) Satin Brass – No Lacquer (SBNL) Tarnished (TN) Weathered Brass (WB) Weathered Bronze (WZ)

LEVEL 2

Antique Burnished Nickel (ABN) Antique Nickel (AN) Burnished Nickel (BN) Matte Black (MB) Polished Chrome (PC) Polished Nickel (PN) Revere Nickel (RN) Satin Nickel (SN) Weathered Antique Nickel (WA) Weathered Copper (WC) Weathered Nickel (WN)

LEVEL 3

Antique Polished Silver (APS) Polished Silver (PS) Satin Silver (SS)

PRICE ON REQUEST

Polished Gold (PG) Satin Gold (SG)

Custom finishes available on request.



POLISHED GOLD

(PG)



ANTIQUE NICKEL (AN)

POLISHED ANTIQUE (PA)

ANTIQUE POLISHED SILVER (APS)

POLISHED NICKEL (PN)





BURNISHED BRASS

POLISHED SILVER





(SG)









C 19

WEATHERED NICKEL (WN