CLASSIC BRASS

JAMESTOWN, NEW YORK

INTERIOR KNOB SETS

CHAUTAUQUA COLLECTION



INTERIOR KNOB SETS

2" ROSE SETS

14001 Coin Knob Set - PASSAGE

14002 Coin Knob Set - PRIVACY

14003 Coin Knob Set - SECTIONAL PRIVACY

14004 Coin Knob Set - FULL DUMMY

14005 Coin Knob Set - HALF DUMMY

14008 Coin Knob Mortise Set - PASSAGE

14009 Coin Knob Mortise Set - PRIVACY

2-9/16" ROSE SETS

14011 Coin Knob Set - PASSAGE

14012 Coin Knob Set - PRIVACY

14013 Coin Knob Set - SECTIONAL PRIVACY

14014 Coin Knob Set - FULL DUMMY

14015 Coin Knob Set - HALF DUMMY

14000 Coin Knob Only 2-1/4"

14082 Coin Rose Only 2"

14092 Coin Rose Only 2-9/16"

MATERIALS

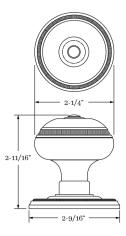
Solid Brass


HOW TO ORDER

- 1. Specify application.
- 2. Specify if pre-drilled adapters are required (part #9749).
- 3. Specify finish. If split finish is required, please indicate exterior/interior.
- 4. Specify door thickness. Standard thickness is 1-3/8".
- 5. Specify backset.
 - standard is 2-3/8" for tubular.
 - standard is 2-1/2" for mortise.
- 6. Specify hand of door RH/LH for mortise applications.

REMEMBER

- 1. Specify pre-drilled adapter (#9749) for 2-1/8" pre-drilled doors, which requires the large rose.
- 2. Specify interior mortise lock for quality installations.
- 3. All knobs and levers are interchangeable.
- 4. FULL LIP strikes are standard. Specify SUB "T" strike, if required.
- 5. Standard backset is 2-3/8" for tubular. If required, specify 2-3/4". Standard backset is 2-1/2" for mortise. If required, specify 2-3/4".
- 6. A door thickness than 1-3/4" will require #9900 thick door kit for mortise application.
- 7. Combination strike and faceplate available for sectional tubular privacy function.





SET COMPONENTS

Knob Set - PASSAGE includes two rosettes (passage), two knobs, passage latch K x K (2-3/8" backset), full lip strike, latch faceplate, 4" straight spindle (8mm), two rosette mount plates, two rosette mount plate hubs, dust box and mounting hardware. NOTE: if required, order pre-drilled adapter (part #9749) separately.

Knob Set - **PRIVACY** includes two rosettes (privacy), two knobs, privacy latch K x K (2-3/8" backset), full lip strike, latch faceplate, 4" swivel spindle (8mm), two rosette mount plates, two rosette mount plate hubs, privacy pin, dust box and mounting hardware. NOTE: if required, order pre-drilled adapter (part #9749) separately.

 $Knob\ Set$ - FULL DUMMY includes two rosettes, two knobs, 4" straight spindle (8mm), two dummy rosette mount plates, two rosette mount plate hubs and mounting hardware.

 $Knob\ Set$ - HALF DUMMY includes rosette, knob, dummy mount spindle, rosette mount plate hub and mounting hardware.

Knob Mortise Set - PASSAGE includes two rosettes, two knobs, 4" straight spindle (8mm), Accurate 9825 K x K interior mortise lock (2-1/2" backset), strike, faceplate, dust box and mounting hardware.

Knob Mortise Set - PRIVACY includes two rosettes, two knobs, turnpiece and backplate, emergency egress trim, 4" straight spindle (8mm), Accurate 9839 K x K interior mortise lock (2-1/2" backset), strike, faceplate, dust box and mounting hardware.

CLASSIC BRASS

JAMESTOWN, NEW YORK

SIGNATURE FINISHES

SOLID BRASS FINISHES

















Polished Brass (PB) Polished Brass — No Lacquer (PBNL) Revere Brass (RB)

Polished Antique (PA)

Burnished Brass (BB) Oil Rubbed Bronze (BZ) Kensington (KN)

LEVEL 1 Antique Brass (AB)

Revere Tarnished (RT) Satin Brass (SB)

Satin Brass — No Lacquer (SBNL)

Antique Burnished Brass (ABB)

Polished Antique — No Lacquer (PANL)

Tarnished (TN) Weathered Brass (WB)

Weathered Bronze (WZ)

POLISHED BRASS



OIL RUBBED BRONZE (BZ)



KENSINGTON



MATTE BLACK (MB)





POLISHED ANTIQUE







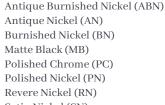












Satin Nickel (SN) Weathered Antique Nickel (WA)

Weathered Copper (WC) Weathered Nickel (WN)



WEATHERED BRONZE



WEATHERED COPPER



WEATHERED NICKEL







LEVEL 3

Antique Polished Silver (APS) Polished Silver (PS) Satin Silver (SS)

PRICE ON REQUEST

Polished Gold (PG) Satin Gold (SG)

Custom finishes available on request.