CLASSIC BRASS

JAMESTOWN, NEW YORK

M/P SETS - EURO

HUTTER COLLECTION



M/P SETS - EURO

2" X 11" MULTI POINT SETS

7850 Lever Euro M/P Set - ENTRANCE

7851 Lever Euro M/P Set - FULL DUMMY

7852 Lever Euro M/P Set - ACTIVE DUMMY

7853 Lever Euro M/P Set - PATIO

Above sets include 7973 Lever

2-1/2" X 12" MULTI POINT SETS

7856 Lever Euro M/P Set - ENTRANCE

7857 Lever Euro M/P Set - FULL DUMMY

7858 Lever Euro M/P Set - ACTIVE DUMMY

7859 Lever Euro M/P Set - PATIO

Above sets include 7973 Lever

MATERIALS

Solid Brass

SPINDLES

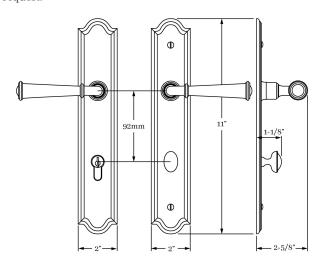
8mm SQ (standard)


HOW TO ORDER

- 1. Specify application.
- 2. See our M/P Check Sheet (Form 500) for additional information.
- 3. Specify finish. If split finish is required, please indicate exterior/interior.
- 4. Specify door thickness. Standard thickness is 1-3/4".
- 5. Specify hand of door RH/LH.
- Specify fixed or active exterior lever when ordering active dummy set.

REMEMBER

- 1. Complete our M/P Check Sheet (Form 500).
- 2. Standard euro profile application is LEVER HIGH 92mm (hub-cylinder spacing).
- 3. All levers are interchangeable.
- 4. Door thickness greater than 1-3/4" will require longer euro cylinders and/or offset cylinders. $62\,\text{mm}$ x K x TP ($31\,\text{mm}$ x $31\,\text{mm}$) and $31\,\text{mm}$ Half Cylinder is standard for 1-3/4" doors.
- ${\it 5. Cylinders INCLUDED with all applications (collection turnpiece attached)}.$
- 6. Strike not included.
- 7. Custom escutcheon sizes and drilling available.
- 8. HUTTER ARCH edge profile is standard. SQUARE CORNER and OFFSET edge options available.
- 9. Euro offset cylinders and custom lengths available upon request.





SET COMPONENTS

 $\label{lem:Lever Euro M/P Set - FULL DUMMY} Includes two escutcheons, two levers, 4" straight spindle (8mm), two dummy mount plates and mounting hardware.$

Lever Euro M/P Set - ACTIVE DUMMY includes two escutcheons, two levers, 4" swivel spindle (8mm), dummy mount plates for exterior and mounting hardware.

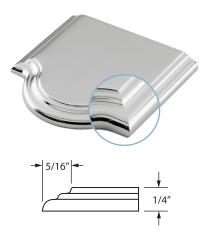
ARCH ESCUTCHEON

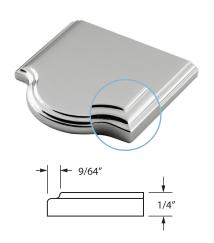
EDGE OPTIONS

HUTTER ARCH EDGE

Standard

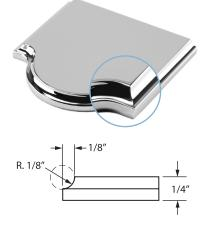
OFFSET ARCH EDGE

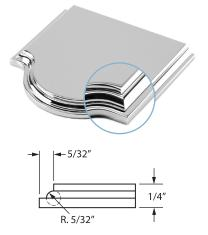




LAKEWOOD ARCH EDGE

JAMESTOWN ARCH EDGE





HOW TO ORDER

• Specify EDGE DETAIL — Hutter ARCH option is standard. If alternate EDGE DETAIL is required — make sure to specify as SUB (example – SUB OFFSET ARCH).

REMEMBER

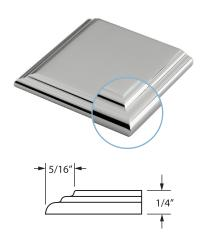
- · Custom escutcheon sizes are available.
- Standard escutcheon thickness is 1/4" alternate thickness available upon request.
- · Contact us to discuss custom edge details or profiles.

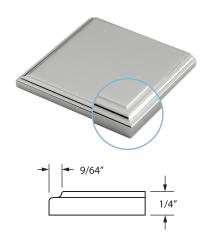
SQUARE ESCUTCHEON

EDGE OPTIONS

HUTTER SQUARE EDGE

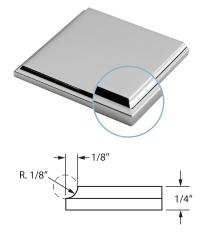
OFFSET SQUARE EDGE

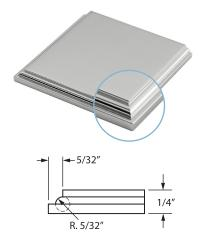




LAKEWOOD SQUARE EDGE

JAMESTOWN SQUARE EDGE





HOW TO ORDER

- Hutter ARCH profile is standard. If SQUARE profile required, please specify as SUB (example – SUB SQUARE).
- Specify EDGE DETAIL Hutter ARCH option is standard. If alternate EDGE DETAIL is required — make sure to specify as SUB (example – SUB OFFSET ARCH).

REMEMBER

- · Custom escutcheon sizes are available.
- Standard escutcheon thickness is 1/4" alternate thickness available upon request.
- · Contact us to discuss custom edge details or profiles.

CLASSIC BRASS

JAMESTOWN, NEW YORK

SIGNATURE FINISHES

SOLID BRASS FINISHES

















POLISHED ANTIQUE NO LACQUER (PANL)

Polished Brass (PB) Polished Brass — No Lacquer (PBNL)

Polished Antique — No Lacquer (PANL)

Antique Burnished Brass (ABB)

Revere Brass (RB)

Burnished Brass (BB) Oil Rubbed Bronze (BZ) Kensington (KN)

Polished Antique (PA)

LEVEL 1 Antique Brass (AB)

Revere Tarnished (RT)

Satin Brass (SB)

Satin Brass — No Lacquer (SBNL)

Antique Burnished Nickel (ABN)

Tarnished (TN)

LEVEL 2

Weathered Brass (WB)

Weathered Bronze (WZ)



POLISHED BRASS NO LACQUER (PBNL)

OIL RUBBED BRONZE (BZ)



KENSINGTON



MATTE BLACK (MB)



POLISHED ANTIQUE























WEATHERED BRONZE



WEATHERED COPPER



WEATHERED NICKEL







Matte Black (MB) Polished Chrome (PC) Polished Nickel (PN) Revere Nickel (RN)

Satin Nickel (SN)

Weathered Antique Nickel (WA)

Weathered Copper (WC) Weathered Nickel (WN)

LEVEL 3

Antique Polished Silver (APS) Polished Silver (PS) Satin Silver (SS)

PRICE ON REQUEST

Polished Gold (PG) Satin Gold (SG)

Custom finishes available on request.