CLASSIC BRASS

JAMESTOWN, NEW YORK

ENTRANCE LEVER SETS

SAVANNAH COLLECTION



ENTRANCE LEVER SETS

APPLICATIONS

8220 Lever Mortise Entrance Set

8221 Lever Mortise Entrance Set - FULL DUMMY

8222 Lever Latch x Auxiliary Deadbolt Set

8223 Lever Latch x Auxiliary Deadbolt Set - FULL DUMMY

Above sets include 8357 Lever

MATERIALS

Solid Brass

SPINDLES

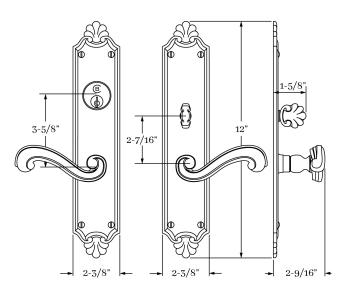
8mm SQ (standard)


HOW TO ORDER

- 1. Specify application.
- 2. Specify finish. If split finish is required, please indicate exterior/interior.
- 3. Specify door thickness. Standard thickness is 1-3/4".
- 4. Specify hand of door RH/LH.
- 5. Specify backset.
 - standard for mortise lock is 2-1/2".
 - standard for latch x auxiliary deadbolt is 2-3/8".

REMEMBER

- 1. Standard mortise lock is 2-1/2" EE. Specify 2-3/4" if required.
- 2. Standard latch x auxiliary deadbolt: 5-1/2" c-c and 2-3/8" backset. If required, specify 2-3/4" backset.
- 3. All levers are interchangeable.
- 4. A door thickness greater than 1-3/4" will require a #9901 thick door kit for mortise application.
- 5. Custom drilling available.
- 6. Oval slot head wood screws (4/ea) are standard on the escutcheons.





SET COMPONENTS

Entrance Lever Set - Mortise Lock includes exterior plate, interior plate with turnpiece, two levers, 4" swivel spindle (8mm), Accurate 9124 L x L mortise lock (2-1/2" backset), faceplate, strike 1-1/4" LTC, dust box, mortise cylinder and mounting hardware.

Entrance Lever Set - Latch x Auxiliary Deadbolt includes exterior plate, interior plate with turnpiece, two levers, passage latch L x L (2-3/8" backset), 4" straight spindle (8mm), auxiliary deadbolt (2-3/8" backset), rim cylinder, turnpiece, latch faceplate, deadbolt faceplate, full lip strike, deadbolt strike, dust boxes and mounting hardware. NOTE: our standard spacing between lever hub and auxiliary deadbolt is 5-1/2" c-c.

Entrance Lever Set - **FULL DUMMY** includes exterior plate, interior plate, two levers, 4" straight spindle (8mm) and full dummy mounting hardware.

CLASSIC BRASS

JAMESTOWN, NEW YORK

SIGNATURE FINISHES

SOLID BRASS FINISHES















POLISHED ANTIQUE NO LACQUER (PANL)

Polished Brass — No Lacquer (PBNL) Revere Brass (RB)

Antique Burnished Brass (ABB)

Polished Antique — No Lacquer (PANL)

Revere Tarnished (RT) Satin Brass (SB)

Burnished Brass (BB) Oil Rubbed Bronze (BZ) Kensington (KN)

Polished Antique (PA)

Polished Brass (PB)

LEVEL 1 Antique Brass (AB)

Satin Brass — No Lacquer (SBNL) Tarnished (TN)

Weathered Brass (WB) Weathered Bronze (WZ)

POLISHED BRASS



OIL RUBBED BRONZE (BZ)



KENSINGTON



MATTE BLACK (MB)



POLISHED ANTIQUE







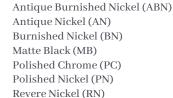












Satin Nickel (SN)

Weathered Antique Nickel (WA) Weathered Copper (WC)

Weathered Nickel (WN)



WEATHERED BRONZE



WEATHERED COPPER





WEATHERED NICKEL







LEVEL 3

LEVEL 2

Antique Polished Silver (APS) Polished Silver (PS) Satin Silver (SS)

PRICE ON REQUEST

Polished Gold (PG) Satin Gold (SG)

Custom finishes available on request.