
# CLASSIC BRASS

JAMESTOWN, NEW YORK

## **INTERIOR LEVER SETS**

CHAUTAUQUA COLLECTION



### INTERIOR LEVER SETS

#### 2" ROSE SETS

16221 Lever Set - PASSAGE

16222 Lever Set - PRIVACY

16223 Lever Set - SECTIONAL PRIVACY

16224 Lever Set - FULL DUMMY

16225 Lever Set - HALF DUMMY

16228 Lever Mortise Set - PASSAGE

16229 Lever Mortise Set - PRIVACY

#### 2-9/16" ROSE SETS

16231 Lever Set - PASSAGE

16232 Lever Set - PRIVACY

16233 Lever Set - SECTIONAL PRIVACY

16234 Lever Set - FULL DUMMY

16235 Lever Set - HALF DUMMY

16220 Lever Only 4-5/16"

14080 Rose Only 2"

**14090** Rose Only 2-9/16"

#### **MATERIALS**

Solid Brass

#### **SPINDLES**

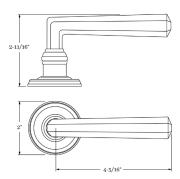
8mm SQ (standard)


#### **HOW TO ORDER**

- 1. Specify application.
- 2. Specify if pre-drilled adapters are required (part #9749).
- 3. Specify finish. If split finish is required, please indicate exterior/interior.
- 4. Specify door thickness. Standard thickness is 1-3/8".
- 5. Specify backset.
  - standard is 2-3/8" for tubular.
  - standard is 2-1/2" for mortise.
- 6. Specify hand of door RH/LH for mortise applications.

#### REMEMBER

- 1. Specify pre-drilled adapter (#9749) for 2-1/8" pre-drilled doors, which requires the large rose.
- 2. Specify interior mortise lock for quality installations.
- 3. All knobs and levers are interchangeable.
- 4. FULL LIP strikes are standard. Specify SUB "T" strike, if required.
- 5. Standard backset is 2-3/8" for tubular. If required, specify 2-3/4". Standard backset is 2-1/2" for mortise. If required, specify 2-3/4".
- 6. A door thickness greater than 1-3/4" will require a #9900 thick door kit for mortise application.
- 7. Combination strike and faceplate available for sectional tubular privacy function.





#### **SET COMPONENTS**

**Lever Set** - PASSAGE includes two rosettes (passage), two levers, passage latch  $L \times L$  (2-3/8" backset), full lip strike, latch faceplate, 4" straight spindle (8mm), two rosette mount plates, two rosette mount plate hubs, dust box and mounting hardware. NOTE: if required, order pre-drilled adapter (part #9749) separately.

**Lever Set** - **PRIVACY** includes two rosettes (privacy), two levers, privacy latch L x L (2-3/8" backset), full lip strike, latch faceplate, 4" swivel spindle (8mm), two rosette mount plates, two rosette mount plate hubs, privacy pin, dust box and mounting hardware. NOTE: if required, order pre-drilled adapter (part #9749) separately.

 $\label{lever Set - HALF DUMMY} Includes \ rosette, lever, dummy \ mount \ spindle, \\ rosette \ mount \ plate \ hub \ and \ mounting \ hardware.$ 

**Lever Mortise Set** - **PASSAGE** includes two rosettes, two levers, 4" straight spindle (8mm), Accurate  $9825\,L\,x\,L$  interior mortise lock (2-1/2" backset), strike, faceplate, dust box and mounting hardware.

Lever Mortise Set - PRIVACY includes two rosettes, two levers, turnpiece and backplate, emergency egress trim, 4" straight spindle (8mm), Accurate 9839 Lx L interior mortise lock (2-1/2" backset), strike, faceplate, dust box and mounting hardware.

# CLASSIC BRASS

JAMESTOWN, NEW YORK

### SIGNATURE FINISHES

#### **SOLID BRASS FINISHES**

















Polished Brass (PB) Polished Brass — No Lacquer (PBNL) Revere Brass (RB)

Polished Antique (PA)

Burnished Brass (BB) Oil Rubbed Bronze (BZ) Kensington (KN)

LEVEL 1 Antique Brass (AB)

Revere Tarnished (RT) Satin Brass (SB)

Satin Brass — No Lacquer (SBNL)

Antique Burnished Brass (ABB)

Polished Antique — No Lacquer (PANL)

Tarnished (TN) Weathered Brass (WB)

Weathered Bronze (WZ)

POLISHED BRASS



OIL RUBBED BRONZE (BZ)



KENSINGTON



MATTE BLACK (MB)





POLISHED ANTIQUE







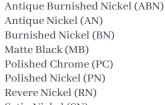












Satin Nickel (SN) Weathered Antique Nickel (WA)

Weathered Copper (WC) Weathered Nickel (WN)



WEATHERED BRONZE



WEATHERED COPPER



WEATHERED NICKEL







LEVEL 3

Antique Polished Silver (APS) Polished Silver (PS) Satin Silver (SS)

#### **PRICE ON REQUEST**

Polished Gold (PG) Satin Gold (SG)

Custom finishes available on request.