CLASSIC BRASS

JAMESTOWN, NEW YORK

INTERIOR KNOB SETS

CHAUTAUQUA COLLECTION



INTERIOR KNOB SETS

2" ROSE SETS

14441 Bead Knob Set - PASSAGE

14442 Bead Knob Set - PRIVACY

14443 Bead Knob Set - SECTIONAL PRIVACY

14445 Bead Knob Set - FULL DUMMY

14446 Bead Knob Set - HALF DUMMY

14448 Bead Knob Mortise Set - PASSAGE

14449 Bead Knob Mortise Set - PRIVACY

2-9/16" ROSE SETS

14451 Bead Knob Set - PASSAGE

14452 Bead Knob Set - PRIVACY

14453 Bead Knob Set - SECTIONAL PRIVACY

14454 Bead Knob Set - FULL DUMMY

14455 Bead Knob Set - HALF DUMMY

14440 Bead Knob Only 2-3/8"

14083 Bead Rose Only 2"

14093 Bead Rose Only 2-9/16"

MATERIALS

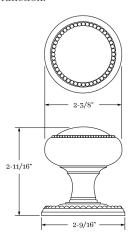
Solid Brass


HOW TO ORDER

- 1. Specify application.
- 2. Specify if pre-drilled adapters are required (part #9749).
- 3. Specify finish. If split finish is required, please indicate exterior/interior.
- 4. Specify door thickness. Standard thickness is 1-3/8".
- 5. Specify backset.
 - standard is 2-3/8" for tubular.
 - standard is 2-1/2" for mortise.
- 6. Specify hand of door $\mbox{\it RH/LH}$ for mortise applications.

REMEMBER

- 1. Specify pre-drilled adapter (#9749) for 2-1/8" pre-drilled doors, which requires the large rose.
- 2. Specify interior mortise lock for quality installations.
- 3. All knobs and levers are interchangeable.
- 4. FULL LIP strikes are standard. Specify SUB "T" strike, if required.
- 5. Standard backset is 2-3/8" for tubular. If required, specify 2-3/4". Standard backset is 2-1/2" for mortise. If required, specify 2-3/4".
- 6. A door thickness than 1-3/4" will require #9900 thick door kit for mortise application.
- 7. Combination strike and faceplate available for sectional tubular privacy function.





SET COMPONENTS

Knob Set - PASSAGE includes two rosettes (passage), two knobs, passage latch K x K (2-3/8" backset), full lip strike, latch faceplate, 4" straight spindle (8mm), two rosette mount plates, two rosette mount plate hubs, dust box and mounting hardware. NOTE: if required, order pre-drilled adapter (part #9749) separately.

Knob Set - PRIVACY includes two rosettes (privacy), two knobs, privacy latch K x K (2-3/8" backset), full lip strike, latch faceplate, 4" swivel spindle (8mm), two rosette mount plates, two rosette mount plate hubs, privacy pin, dust box and mounting hardware. NOTE: if required, order pre-drilled adapter (part #9749) separately.

 $\label{lem:continuity} \textbf{Knob Set} - \textbf{FULL DUMMY} \ includes \ two \ rosettes, \ two \ knobs, \ 4" \ straight \ spindle (8mm), \ two \ dummy \ rosette \ mount \ plates, \ two \ rosette \ mount \ plate \ hubs \ and \ mounting \ hardware.$

 ${\bf Knob\,Set} \ - \ {\bf HALF\,DUMMY} \ includes \ rosette, knob, dummy \ mount \ spindle, \\ rosette \ mount \ plate \ hub \ and \ mounting \ hardware.$

Knob Mortise Set - PASSAGE includes two rosettes, two knobs, 4" straight spindle (8mm), Accurate 9825 K x K interior mortise lock (2-1/2" backset), strike, faceplate, dust box and mounting hardware.

Knob Mortise Set - PRIVACY includes two rosettes, two knobs, turnpiece and backplate, emergency egress trim, 4" straight spindle (8mm), Accurate 9839 K x K interior mortise lock (2-1/2" backset), strike, faceplate, dust box and mounting hardware.

CLASSIC BRASS

JAMESTOWN, NEW YORK

SIGNATURE FINISHES

SOLID BRASS FINISHES

















Polished Brass (PB) Polished Brass — No Lacquer (PBNL) Revere Brass (RB)

Polished Antique (PA)

Burnished Brass (BB) Oil Rubbed Bronze (BZ) Kensington (KN)

LEVEL 1 Antique Brass (AB)

Revere Tarnished (RT) Satin Brass (SB)

Satin Brass — No Lacquer (SBNL)

Antique Burnished Brass (ABB)

Polished Antique — No Lacquer (PANL)

Tarnished (TN) Weathered Brass (WB)

Weathered Bronze (WZ)

POLISHED BRASS



OIL RUBBED BRONZE (BZ)



KENSINGTON



MATTE BLACK (MB)





POLISHED ANTIQUE







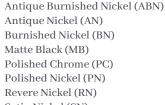












Satin Nickel (SN) Weathered Antique Nickel (WA)

Weathered Copper (WC) Weathered Nickel (WN)



WEATHERED BRONZE



WEATHERED COPPER



WEATHERED NICKEL







LEVEL 3

Antique Polished Silver (APS) Polished Silver (PS) Satin Silver (SS)

PRICE ON REQUEST

Polished Gold (PG) Satin Gold (SG)

Custom finishes available on request.