# CLASSIC BRASS

JAMESTOWN, NEW YORK

## M/P SETS - EURO

FIFTH AVENUE COLLECTION



### M/P SETS - EURO

### 2" X 12" MULTI POINT SETS

**7650** Lever Euro M/P Set - ENTRANCE

7651 Lever Euro M/P Set - FULL DUMMY

7652 Lever Euro M/P Set - ACTIVE DUMMY

7653 Lever Euro M/P Set - PATIO

Above sets include 7773 Lever

### 2-1/2" X 14" MULTI POINT SETS

**7656** Lever Euro M/P Set - ENTRANCE

7657 Lever Euro M/P Set - FULL DUMMY

7658 Lever Euro M/P Set - ACTIVE DUMMY

7659 Lever Euro M/P Set - PATIO

Above sets include 7773 Lever

### **MATERIALS**

Solid Brass

### **SPINDLES**

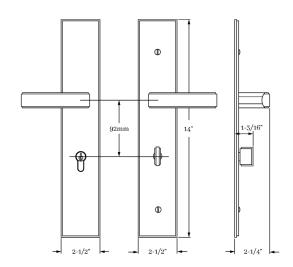
8mm SQ (standard)

#### **HOW TO ORDER**

- 1. Specify application.
- 2. See our M/P Check Sheet (Form 500) for additional information.
- 3. Specify finish. If split finish is required, please indicate exterior/interior.
- 4. Specify door thickness. Standard thickness is 1-3/4".
- 5. Specify hand of door RH/LH.
- 6. Specify fixed or active exterior lever when ordering active dummy set.

#### **REMEMBER**

- 1. Complete our M/P Check Sheet (Form 500).
- 2. Standard euro profile application is LEVER HIGH 92mm (hub-cylinder spacing).
- 3. All levers are interchangeable.
- 4. Door thickness greater than 1-3/4" will require longer euro cylinders and/or offset cylinders.  $62\,\text{mm}$  x K x TP ( $31\,\text{mm}$  x  $31\,\text{mm}$ ) and  $31\,\text{mm}$  Half Cylinder is standard for 1-3/4" doors.
- 5. Cylinders INCLUDED with all applications (collection turnpiece attached).
- 6. Strike not included.
- 7. Custom escutcheon sizes and drilling available.
- 8. ONE STEP edge profile is standard. Specify TWO STEP, BEVEL, or SLAB edge profile if required.
- 9. Euro offset cylinders and custom lengths available upon request.





### **SET COMPONENTS**

**Lever Euro M/P Set** - **ENTRANCE** includes two escutcheons, two levers, 4" straight spindle (8mm), euro profile cylinder - 62mm - K x TP and mounting hardware. NOTE: our standard spacing between lever hub and the profile cylinder is 92mm.

 $\label{lem:Lever Euro M/P Set - FULL DUMMY} Includes two escutcheons, two levers, 4" straight spindle (8mm), two dummy mount plates and mounting hardware.$ 

Lever Euro M/P Set - ACTIVE DUMMY includes two escutcheons, two levers, 4" swivel spindle (8mm), dummy mount plates for exterior and mounting hardware.

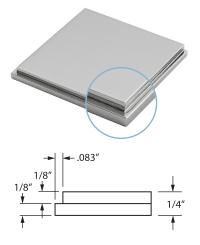
### **SQUARE ESCUTCHEON**

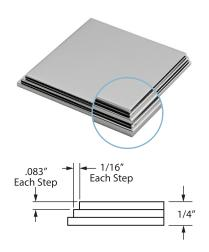
### **EDGE OPTIONS**

ONE STEP EDGE

### Standard

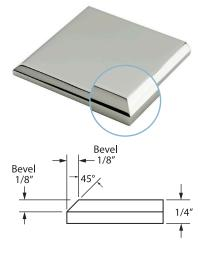
TWO STEP EDGE

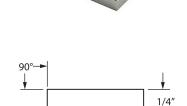




**BEVEL EDGE** 

**SLAB EDGE** 





### **HOW TO ORDER**

 Specify EDGE DETAIL — ONE STEP edge option is standard. If alternate EDGE DETAIL is required make sure to specify as SUB (example – SUB BEVEL).

### **REMEMBER**

- Custom escutcheon sizes are available.
- Standard escutcheon thickness is 1/4" alternate thickness available upon request.
- Contact us to discuss custom edge details or profiles.

# CLASSIC BRASS

JAMESTOWN, NEW YORK

### SIGNATURE FINISHES

### **SOLID BRASS FINISHES**













ANTIQUE BURNISHED BRASS (ABB)



OIL RUBBED BRONZE (BZ)



POLISHED BRASS NO LACQUER (PBNL)



REVERE NICKEL



SATIN SILVER





ANTIQUE BURNISHED NICKEL (ABN)



KENSINGTON



POLISHED CHROME



REVERE TARNISHED



SATIN TARNISHED (STN)



ANTIQUE NICKEL (AN) ANTIQUE POLISHED SILVER (APS)



POLISHED GOLD



SATIN BRASS NO LACQUER (SBNL)

POLISHED ANTIQUE

POLISHED NICKEL (PN)





BURNISHED BRASS

POLISHED ANTIQUE NO LACQUER (PANL)

POLISHED SILVER

SATIN GOLD

WEATHERED BRASS

Antique Brass (AB) Antique Burnished Brass (ABB) Burnished Brass (BB) Oil Rubbed Bronze (BZ) Kensington (KN) Polished Antique (PA) Polished Antique — No Lacquer (PANL) Polished Brass (PB) Polished Brass — No Lacquer (PBNL) Revere Brass (RB) Revere Tarnished (RT) Satin Brass (SB) Satin Brass — No Lacquer (SBNL) Tarnished (TN)

### LEVEL 2

Weathered Brass (WB) Weathered Bronze (WZ)

Antique Burnished Nickel (ABN) Antique Nickel (AN) Burnished Nickel (BN) Matte Black (MB) Polished Chrome (PC) Polished Nickel (PN) Revere Nickel (RN) Satin Nickel (SN) Weathered Antique Nickel (WA) Weathered Copper (WC) Weathered Nickel (WN)

### LEVEL 3

Antique Polished Silver (APS) Polished Silver (PS) Satin Silver (SS)

### **PRICE ON REQUEST**

Polished Gold (PG) Satin Gold (SG)

Custom finishes available on request.