
# CLASSIC BRASS

JAMESTOWN, NEW YORK

# **INTERIOR LEVER SETS**

HUTTER COLLECTION



# INTERIOR LEVER SETS

#### **APPLICATIONS**

7334 Lever Set - PASSAGE 7342 Lever Set - PRIVACY 7350 Lever Set - FULL DUMMY 7358 Lever Set - HALF DUMMY

7374 Lever Only 4-5/8" 7377 Rose Only 2-9/16"

#### **PRODUCT DIMENSIONS**

Lever 4-5/8" Rose 2-9/16"

MATERIALS Solid Brass

#### **SPINDLES**

8mm SQ (standard)

#### **HOW TO ORDER**

1. Specify application.

- 2. Specify if pre-drilled adapters are required (part #9749). 3. Specify finish. If split finish is required, please indicate exterior/interior.
- 4. Specify door thickness. Standard thickness is 1-3/8".
- 5. Specify backset.

- standard is 2-3/8" for tubular.

- standard is 2-1/2" for mortise.
- 6. Specify hand of door RH/LH for mortise applications.

#### REMEMBER

1. Specify pre-drilled adapter (#9749) for 2-1/8" pre-drilled doors, which requires the large rose.

2. Consider utilizing an interior mortise lock for quality installations.

3. All knobs and levers are interchangeable.

4. FULL LIP strikes are standard. Specify SUB "T" strike, if required.

5. Standard backset is 2-3/8" for tubular. If required, specify 2-3/4".



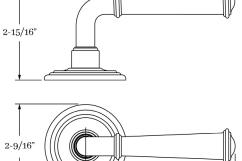
#### **SET COMPONENTS**

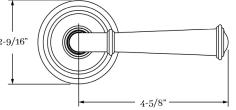
Lever Set - PASSAGE includes two rosettes (passage), two levers, passage latch L x L (2-3/8" backset), full lip strike, latch faceplate, 4" straight spindle (8mm), two rosette mount plates, two rosette mount plate hubs, dust box and mounting hardware. NOTE: if required, order pre-drilled adapter (part #9749) separately.

Lever Set - PRIVACY includes two rosettes (privacy), two levers, privacy latch L x L (2-3/8" backset), full lip strike, latch faceplate, 4" swivel spindle (8mm), two rosette mount plates, two rosette mount plate hubs, privacy pin, dust box and mounting hardware. NOTE: if required, order pre-drilled adapter (part #9749) separately.

Lever Set - FULL DUMMY includes two rosettes, two levers, 4" straight spindle (8mm), two dummy rosette mount plates, two rosette mount plate hubs and mounting hardware.

Lever Set - HALF DUMMY includes rosette, lever, dummy mount spindle, rosette mount plate hub and mounting hardware.







# CLASSIC BRASS

JAMESTOWN, NEW YORK

ANTIQUE POLISHED SILVER (APS)

POLISHED ANTIQUE

(PA)

POLISHED NICKEL (PN)

## SIGNATURE FINISHES

## **SOLID BRASS FINISHES**





OIL RUBBED BRONZE (BZ)

POLISHED BRASS NO LACQUER (PBNL)

BURNISHED NICKEL





POLISHED BRASS (PR)



REVERE BRASS

(RB)



SATIN NICKEL (SN)



WEATHERED BRONZE (WZ)

WEATHERED COPPER (WC)



ANTIQUE BURNISHED NICKEL (ABN)

KENSINGTON

(KN)

POLISHED CHROME

(PC)

SATIN TARNISHED (STN)

WEATHERED NICKEL

(WN

(SB)



ANTIQUE NICKEL (AN)

MATTE BLACK (MB)

POLISHED GOLD

(PG)

SATIN BRASS

TARNISHED (TN)



WEATHERED ANTIQUE NICKEL (WA)





WEATHERED BRASS (WB)

## LEVEL 1

Antique Brass (AB) Antique Burnished Brass (ABB) Burnished Brass (BB) Oil Rubbed Bronze (BZ) Kensington (KN) Polished Antique (PA) Polished Antique – No Lacquer (PANL) Polished Brass (PB) Polished Brass - No Lacquer (PBNL) Revere Brass (RB) Revere Tarnished (RT) Satin Brass (SB) Satin Brass – No Lacquer (SBNL) Tarnished (TN) Weathered Brass (WB) Weathered Bronze (WZ)

## **LEVEL 2**

Antique Burnished Nickel (ABN) Antique Nickel (AN) Burnished Nickel (BN) Matte Black (MB) Polished Chrome (PC) Polished Nickel (PN) Revere Nickel (RN) Satin Nickel (SN) Weathered Antique Nickel (WA) Weathered Copper (WC) Weathered Nickel (WN)

#### LEVEL 3

Antique Polished Silver (APS) Polished Silver (PS) Satin Silver (SS)

## **PRICE ON REQUEST**

Polished Gold (PG) Satin Gold (SG)

Custom finishes available on request.























BURNISHED BRASS

POLISHED ANTIQUE NO LACQUER (PANL)

POLISHED SILVER

