CLASSIC BRASS

JAMESTOWN, NEW YORK

M/P SETS - EURO SECTIONAL

SHORE COLLECTION



M/P - EURO SECTIONAL

APPLICATIONS

17560 Lever Euro M/P Sectional Set - ENTRANCE
17561 Lever Euro M/P Sectional Set - FULL DUMMY
17562 Lever Euro M/P Sectional Set - ACTIVE DUMMY
17563 Lever Euro M/P Sectional Set - PATIO

Above sets include 17710 Lever

MATERIALS

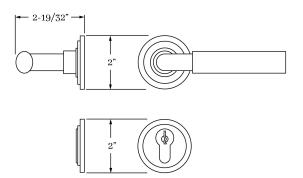
Solid Brass

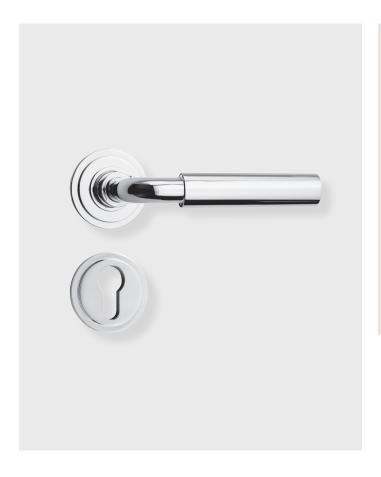
HOW TO ORDER

- 1. Specify application.
- 2. Specify finish. If split finish is required, please indicate exterior/interior.
- 3. Specify door thickness. Standard thickness is 1-3/4".
- 4. Specify hand of door RH/LH.
- 5. Specify fixed or active exterior lever when ordering active dummy set.

REMEMBER

- 1. VERIFY door prep will be fully covered by sectional trim.
- 2. Standard euro profile application is LEVER HIGH 92mm (hub-cylinder spacing).
- 3. Door thickness greater than 1-3/4" will require longer euro cylinders and/or offset cylinders. $62\,\text{mm}$ K x T/P ($31\,\text{mm}$ x $31\,\text{mm}$) and $31\,\text{mm}$ Half Cylinder is standard for 1-3/4" doors.
- $4.\,$ Cylinders INCLUDED with all applications (collection turnpiece attached).
- 5. Custom rose and cylinder collar sizes available.
- 6. Strike not included.
- $\label{eq:continuous} 7. \ \ \text{Euro offset cylinders and custom lengths available upon request.}$





SET COMPONENTS

Lever Euro M/P Sectional Set - ENTRANCE includes two rosettes, two levers, 4" straight spindle (8mm), euro profile cylinder - 62mm - $K \times TP$ and surface mounting screws.

Lever Euro M/P Sectional Set - FULL DUMMY includes two rosettes, two levers, 4" straight spindle (8mm), full dummy mounting hardware and surface mounting screws.

Lever Euro M/P Sectional Set - ACTIVE DUMMY includes two rosettes, two levers, 4" swivel spindle (8mm), full dummy mounting hardware for exterior rosette.

Lever Euro M/P Sectional Set - **PATIO** includes two rosettes, two levers, one euro cylinder collar, euro profile half cylinder (31mm), 4" straight spindle (8mm) and surface mounting screws.

CLASSIC BRASS

JAMESTOWN, NEW YORK

SIGNATURE FINISHES

SOLID BRASS FINISHES

















Polished Brass (PB) Polished Brass — No Lacquer (PBNL) Revere Brass (RB) POLISHED ANTIQUE NO LACQUER (PANL)

Kensington (KN) Polished Antique (PA)

LEVEL 1 Antique Brass (AB)

Revere Tarnished (RT)

Satin Brass (SB) Satin Brass — No Lacquer (SBNL) Tarnished (TN)

Antique Burnished Brass (ABB) Antique Revere Brass (ARB) Burnished Brass (BB) Oil Rubbed Bronze (BZ)

Polished Antique — No Lacquer (PANL)

Weathered Brass (WB) Weathered Bronze (WZ)







KENSINGTON



MATTE BLACK



POLISHED ANTIQUE











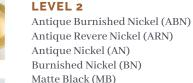




WEATHERED ANTIQUE NICKEL (WA)



WEATHERED BRASS



Polished Chrome (PC)

Polished Nickel (PN)

Revere Nickel (RN)

Satin Nickel (SN)

Weathered Antique Nickel (WA) Weathered Copper (WC)

Weathered Nickel (WN)



WEATHERED BRONZE



WEATHERED COPPER







LEVEL 3

Antique Polished Silver (APS) Antique Revere Silver (ARS) Polished Silver (PS) Revere Silver (RS) Satin Silver (SS)

PRICE ON REQUEST

Polished Gold (PG) Satin Gold (SG)

Custom finishes available on request.