CLASSIC BRASS

JAMESTOWN, NEW YORK

M/P SETS - AMERICAN

APRÈS COLLECTION



M/P SETS - AMERICAN

1-1/2" X 10" MULTI POINT SETS

17070 Lever Amer M/P Set - ENTRANCE

17071 Lever Amer M/P Set - FULL DUMMY

17072 Lever Amer M/P Set - ACTIVE DUMMY

17073 Lever Amer M/P Set - PATIO

Above sets include 17173 Lever

2" X 10" MULTI POINT SETS

17076 Lever Amer M/P Set - ENTRANCE

17077 Lever Amer M/P Set - FULL DUMMY

17078 Lever Amer M/P Set - ACTIVE DUMMY

17079 Lever Amer M/P Set - PATIO

Above sets include 17173 Lever

MATERIALS

Solid Brass

SPINDLES

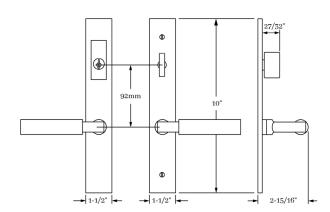
8mm SQ (standard)


HOW TO ORDER

- 1. Specify application.
- 2. See our M/P Check Sheet (Form 500) for additional information.
- 3. Specify finish. If split finish is required, please indicate exterior/interior.
- 4. Specify door thickness. Standard thickness is 1-3/4".
- 5. Specify hand of door RH/LH.
- Specify fixed or active exterior lever when ordering active dummy set.

REMEMBER

- 1. Complete our M/P Check Sheet (Form 500).
- 2. Standard M/P American cylinder applications is LEVER LOW $92\mathrm{mm}$ spacing.
- 3. Specify LEVER HIGH or custom c-c spacing if required.
- 4. All levers are interchangeable.
- $5. \ American \ cylinder \ included \ with \ Entrance \ function \ only.$
- 6. Strike not included.
- 7. Custom escutcheon sizes and drilling available.
- $8.\,$ SLAB edge is standard. Specify COIN or CROSS HATCH edge detail if required.





SET COMPONENTS

Lever Amer M/P Set - **ENTRANCE** includes two escutcheons, two levers, 4" straight spindle (8mm), American profile cylinder and mounting hardware. NOTE: our standard spacing between lever hub and the profile cylinder is 92mm.

Lever Amer M/P Set - FULL DUMMY includes two escutcheons, two levers, 4" straight spindle (8mm), two dummy mount plates and mounting hardware.

Lever Amer M/P Set - **PATIO** includes exterior escutcheon, interior escutcheon (for American profile application turnpiece w/ tailpiece attached to escutcheon), two levers, 4" straight spindle (8mm), and mounting hardware. NOTE: our standard spacing between lever hub and the profile cylinder is 92mm.

SQUARE ESCUTCHEON

EDGE OPTIONS

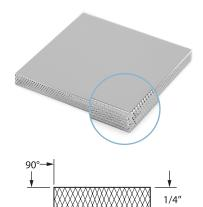
SLAB EDGE

Standard

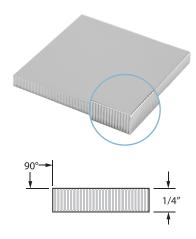
SLAB CROSS HATCH EDGE







SLAB COIN EDGE



HOW TO ORDER

- Specify EDGE DETAIL SLAB edge option is standard. If alternate EDGE DETAIL is required make sure to specify as SUB (example SUB COIN).
- If necessary, calculate the appropriate upcharge **per lineal inch** for COIN or CROSS HATCH (see retail price list).

REMEMBER

- Custom escutcheon sizes are available.
- Standard escutcheon thickness is 1/4"— alternate thickness available upon request.
- Contact us to discuss custom edge details or profiles.



CLASSIC BRASS

JAMESTOWN, NEW YORK

SIGNATURE FINISHES

SOLID BRASS FINISHES





OIL RUBBED BRONZE (BZ)

POLISHED BRASS NO LACQUER (PBNL)



KENSINGTON



MATTE BLACK (MB)



POLISHED ANTIQUE







POLISHED ANTIQUE NO LACQUER (PANL)

Polished Brass (PB) Polished Brass — No Lacquer (PBNL) Revere Brass (RB)

Polished Antique — No Lacquer (PANL)

Antique Burnished Brass (ABB)

Revere Tarnished (RT) Satin Brass (SB)

Burnished Brass (BB) Oil Rubbed Bronze (BZ) Kensington (KN)

Polished Antique (PA)

Satin Brass — No Lacquer (SBNL) Tarnished (TN)

Antique Burnished Nickel (ABN)

Weathered Brass (WB)

Antique Nickel (AN) Burnished Nickel (BN) Matte Black (MB)

Polished Chrome (PC) Polished Nickel (PN) Revere Nickel (RN) Satin Nickel (SN)

Weathered Bronze (WZ) POLISHED SILVER

LEVEL 2

LEVEL 1 Antique Brass (AB)



REVERE BRASS







POLISHED GOLD



POLISHED NICKEL (PN)







SATIN NICKEL (SN)









WEATHERED BRASS

Weathered Nickel (WN) LEVEL 3

Antique Polished Silver (APS) Polished Silver (PS) Satin Silver (SS)

Weathered Antique Nickel (WA) Weathered Copper (WC)

PRICE ON REQUEST

Polished Gold (PG) Satin Gold (SG)

Custom finishes available on request.



